### THANK YOU!

Thank you for your downloading this product! I hope you love this resource as much as we do.

Please contact me if you have any questions at all michala@keepingmykiddobusy.com

I am always happy to help.

Let's be friends! Click any of the buttons below.





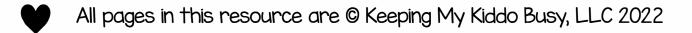








### TERMS OF USE



This license is for individual use only. If you wish to share with another teacher, please direct them to my store. If an entire school or district intends to use this resource, please purchase the appropriate license.

It is strictly forbidden by the DMCA to sell or share this resource on any website. If you are a teacher, you may upload and share this resource with your students on your password protected virtual classroom.





Away with the Pixels

CLASSROOMS
















Graphics and font thanks to:
Hidsey's Clip Art

### We are having so much FUN in SEPTEMBER

### You'll also love using these resources....




All About Apples
4 Week Unit



**Morning Work** 



**Assessment**Report Cards



No Prep Centers

Math & Literacy



**Reading**Four Weekly Themes



**Digital Boom Cards**September Skills



Sight Words



**Daily Worksheets**Math & Language



Vocabulary
Reading & Spelling



September Poetry



**All About** Friendship



**Phonics**Letter Sounds



**Math**Numbers & Counting



School Rules Expectations



**Kindergarten**Orientation



Six Week Program
Kinder Readiness



Rhyming



Labelina

Click the pictures
to learn more
about each unit
and try
FREEBIES!

**ENGAGING** 



STANDARDS BASED

### Back to School Resources PRE-K and KINDERGARTEN

### CLICK the RESOURCES BELOW to LEARN MORE

© Keeping My Kiddo Busy LLC 2019-2023 All Rights Reserved keepingmykiddobusy.com
































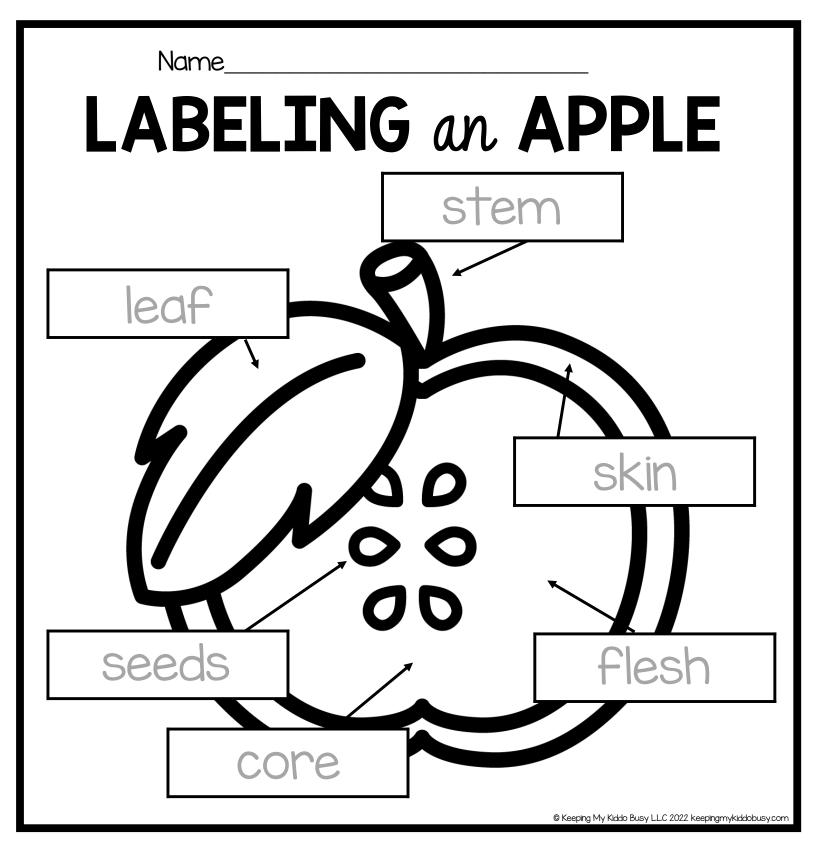





Г <sup>-</sup> L _	leaf	: stem	skin
   	flesh	l seeds	core



Г <sup>-</sup> L _	leaf	: stem	skin
   	flesh	l seeds	core



	leaf	-	stem	-     -	skin	
   	flesh	   	seeds	   	core	




Г <sup>-</sup> L _	leaf	stem	skin
   	flesh	l seeds	core

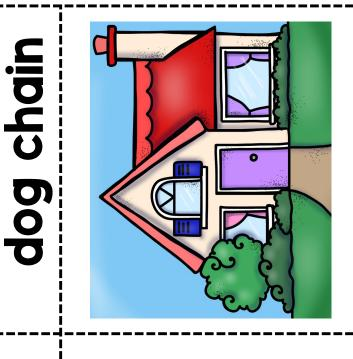
Name Sounds at Night Draw a picture: © Keeping My Kiddo Busy LLC 2022 keepingmykiddobusy.com snoring crickets owl dog barking



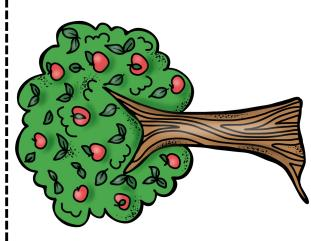




frog




house



apple tree


door

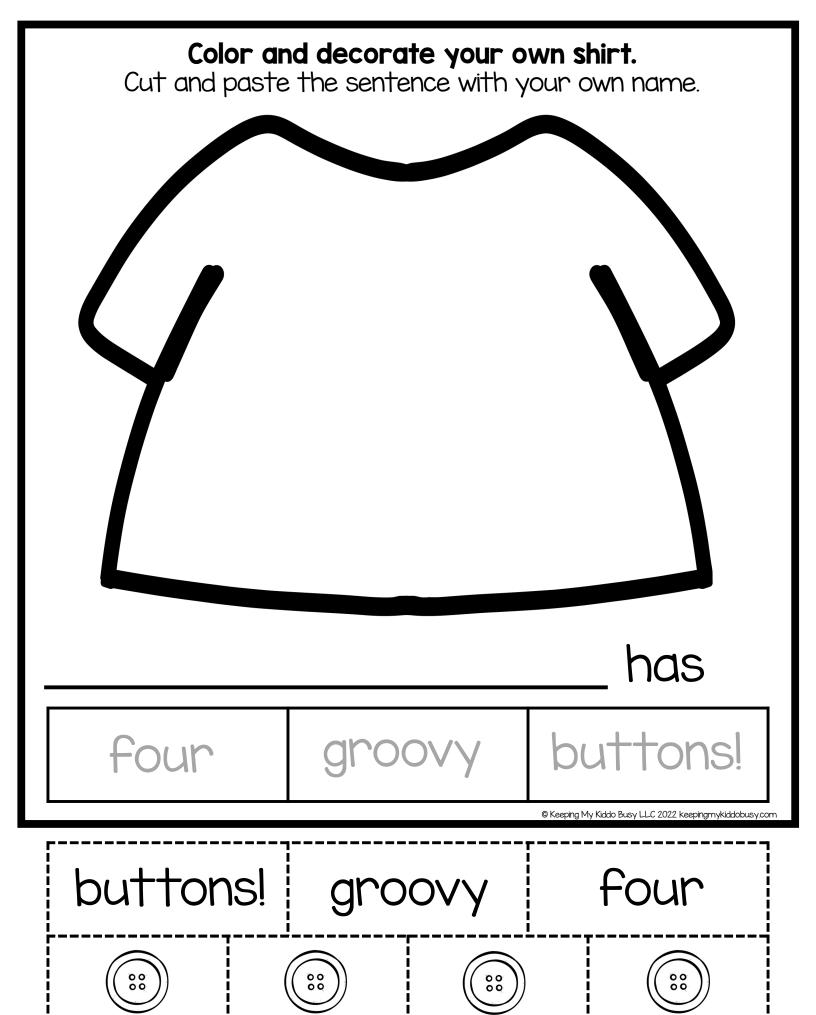


© Keeping My Kiddo Busy LLC 2022 keepingmykiddobusy.com

	, ,	/ \	
DO	• tr	pop	Partie .
	ıg•	win	
to	<b>p</b> •	hug	
F	n•	cat	
Draw and write two words that rhyme:			


As you read the story, take away one button card as he loses each one.





Nam Orde Cut and	ring 1	O API apples in orde		
	2	3	4	5
6	7	8	9	10
Write	e numbers I-10	0 in order in t	the boxes be	OW.
<u> </u>	<u> </u>		<del></del>	<u></u>
	<del>/-</del>		© Keeping My Kiddo Bus	sy LLC 2022 keepingmykiddobusy.com
(10) (6)	2 2 7	5 3	(A) (B)	4

	ring 1	O API apples in orde		
Write	e numbers I-l	0 in order in t	the boxes be	low.
			© Keepina Mv Kiddo Bus	sy LLC 2022 keepingmykiddobusy.com
(10)	2	5	9	4





# teamwork



helpful



high five




mean words

kicking



## Kind



# Unkind

Display student cands under this heading. They can come up with their own ways to show Kindessl

# Ways we can be kind:

Students can complete the sentence and draw a picture of how	icture of how they can be kind.	
I can show kindness by:	I can show kindness by:	I can show kindness by:
I can show kindness by:	I can show kindness by:	I can show kindness by:

apples long apples long Vedsuring with Appleasing Measure the objects below using the paper apples. Record how long they are. apples long apples long apples long apples long apples long apples long Name

© Keeping My Kiddo Busy LLC 2022 keepingmykiddobusy.com


© Keeping My Kiddo Busy LLC 2022 keepingmykiddobusy.com **BROWN** BEGIT'S COLOR HUNT! Find an object in the room that matches each color. Draw a picture of the items in the boxes. BLUE Name GREEN 图

### PRIMARY Phonics

### Standards Based 🤆 Sequential 🌟 Engaging








Unit I: First Sounds **CLICK HERE** 



**Unit 2: Last Sounds CLICK HERE** 




**Unit 3: Middle Sounds CLICK HERE** 



Unit 4: CVC Words **CLICK HERE** 



**Unit 5: Blends CLICK HERE** 




Unit 6: Digraphs **CLICK HERE** 



Unit 7: Super E **CLICK HERE** 



**Unit 8: Vowel Teams CLICK HERE** 




Unit 9: Bossy R **CLICK HERE** 

### PRIMARY WRITING

### Standards Based 🔆 Sequential 🌟 Engaging







Unit I: Labeling



Unit 2: Lists



Unit 3: Narrative



Unit 4: Expository Unit 5: My Opinion





Unit 6: Nonfiction



Unit 7: Persuasive Unit 8: Poetry





Unit 9: Cards